

LightTools Illumination Design Software Applications

LightTools® is a 3D optical engineering and design software product that supports virtual prototyping, simulation, optimization, and photorealistic renderings of illumination applications. Its complete design and analysis capabilities, combined with ease of use, support for rapid design iterations, and automatic system optimization, help to ensure the delivery of accurate, timely, and cost-effective illumination designs.


Across a broad range of illumination applications, LightTools helps you get high-performance, systems to market faster. View additional LightTools applications at: https://www.synopsys.com/optical-solutions/lighttools/application-gallery.html

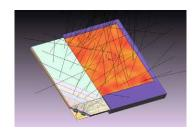
LED DESIGN INCLUDING LED DIES, ARRAYS, AND PACKAGING


Key Capabilities

- Rapid model creation
- Ability to model the embedded phosphor and epoxy covering in an encapsulated LED
- Fully optimizable geometry for designing primary optics
- Sub-micron structures to enhance light extraction efficiency through co-simulation
- Supplied and custom materials for accurate color simulation

BACKLIT DISPLAYS

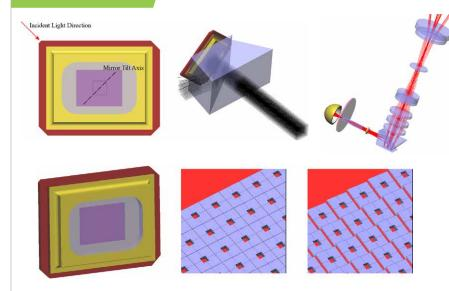






- Extensible textures to model paint-dot patterns and as-built extraction features
- Functions to automate system setup and facilitate rapid design studies
- Backlight pattern optimization for uniformity and efficiency
- Library of standard brightnessenhancing, diffusing, and reflective films


DIGITAL PROJECTORS

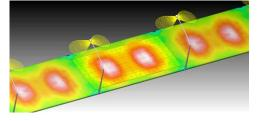


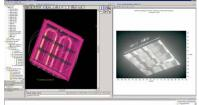
Key Capabilities

- Library of pre-defined LCD, DMD, and LCoS projector models
- Light source definition by geometric and measured sources, including updated standard ray file formats
- Built-in colorimetry analysis features to evaluate color quality and simulated display appearance
- Creation of complex mixing-rod shapes with minimal effort and optimization capabilities that automatically refine the design form
- Rapid and high-accuracy spatial luminance calculations

LIGHTING AND LUMINAIRES



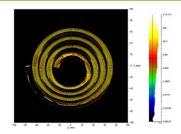


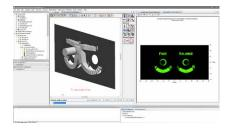


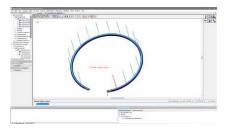
Key Capabilities

- Visualization of how a luminaire is lit and how it lights a room
- Reflector and refractive element construction and automatic patterngeneration tools
- Efficient modeling of a wide range of complex components, from pillow optics to light diffusers for all lighting fixtures
- True-color RGB output
- IES-formatted light sources
- Industry-standard luminaire reports and lighting files

LIGHT PIPES AND LIGHT GUIDES FOR ILLUMINATION AND LIGHT DISTRIBUTION

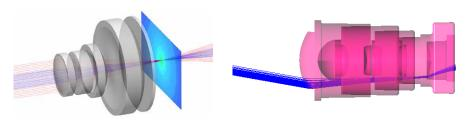


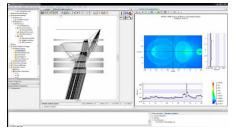


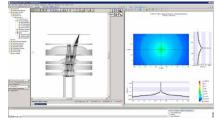


- Interactive construction, parametric editing, and automatic optimization of complex shapes
- Multiple appliqués, dot patterns, fine groove structures, or bump structures for light extraction
- Features to improve speed and accuracy of light pipe simulations
- Volume scattering inside a material to simulate the diffusing characteristics of light guides

STRAY LIGHT SIMULATION



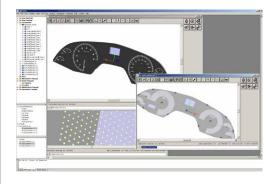


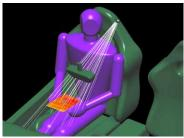


Key Capabilities

- Ray path analysis that visually identifies stray light issues and summarizes energy flux and total power
- Receiver data filtering for multiple analyses from a single simulation
- Aim areas for efficient analysis of stray light in systems
- CAD import and export to leverage existing data

VEHICLE INTERIOR LIGHTING








Key Capabilities

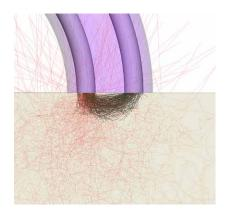
- Interactive construction, parametric editing, and automatic optimization of complex shapes
- Multiple appliqués, dot patterns, fine groove structures, or bump structures for light extraction
- Volume scattering inside a material to simulate the diffusing characteristics of light guides
- Visualization of an optical system's lit and unlit appearance
- Ability to measure luminance at any location in the model space and evaluate display visibility and quality
- Features to optimize task lighting and minimize glare
- Extensible surface scattering to model automotive finishes

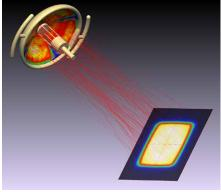
SOLAR COLLECTION AND DAYLIGHTING



- Classical and custom solar collection optics
- Tools for modeling solar collection systems using solar insolation data
- Fluorescence to enhance light capture in luminescent solar concentrators
- Photorealistic renderings to show the effects of daylighting enhancements

MEDICAL IMAGING AND SURGICAL DEVICES

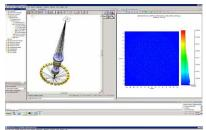


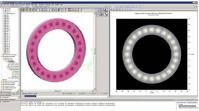


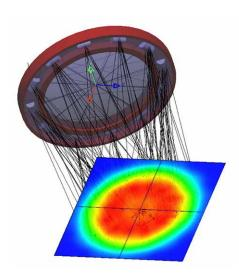
Key Capabilities

- Full suite of volumetric optical effects, including scatter, phosphorescence, and absorption
- Tissue modeling using industrystandard Henyey-Greenstein and Gegenbauer models
- Extensible surface scattering capabilities

MACHINE VISION AND LASER SCANNING COMPONENTS



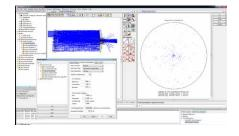


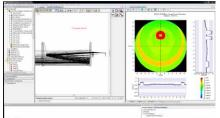


Key Capabilities

- Extensive material modeling and a full complement of geometric laser propagation capabilities
- Accurate modeling of both illumination and detection optics across the electromagnetic spectrum
- Evaluation of illuminator and detection optics from the detector's point of view
- Modeling light-field and dark-field illumination with polarization effects
- Construction of dynamic, timebased models

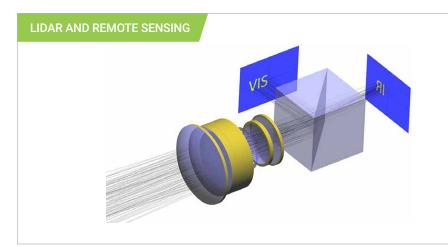
AEROSPACE, DEFENSE, AND SPACE-BORNE SYSTEMS







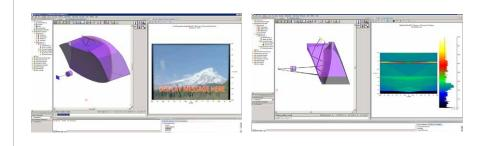
- Stray light and off-axis rejection analysis
- Easy identification of ghosts and flare
- Blackbody source spectrum
- CAD import for optical mounts and assemblies
- Multiple variance reduction methods for efficient simulations
- Model scattering for surface and cleanliness defects



Key Capabilities

- Time of flight measurements
- Detection of low signal reflections
- Design feature for hyperspectral instruments

AR/MR/VR AND CO-SIMULATION WITH RSOFT PRODUCTS



Key Capabilities

- Integration of sub-micron structures in designs
- Exploration of image fusion for AR systems, such as automotive headsup-displays
- Evaluation of glare effects as experienced by the human eye
- Contrast reduction analysis for ambient lighting environments

Configure LightTools to Meet Your Needs

LightTools has multiple modules that can be licensed in configurations to meet your specific application needs. The Core Module is a prerequisite for all other modules, which include the Illumination Module, Optimization Module, Advanced Design Module, Advanced Physics Module, SOLIDWORKS Link Module, Data Exchange Modules, and Imaging Path Module. These modules work together seamlessly to provide a complete design and analysis solution for illumination systems.

Core Module

The LightTools Core Module provides graphical 3D solid modeling functionality and interactive optical ray tracing for creating and visualizing optical and opto-mechanical systems, including the capability to specific properties for materials and optical surfaces.

Productivity-enhancing features include an intuitive user interface, libraries of task-and-application-specific utilities and example systems, programming extensions for automating workflow, and photorealistic renderings of mechanical models.

All other LightTools modules are fully integrated with the Core Module. For more information about LightTools modules, visit https://www.synopsys.com/optical-solutions.html

Illumination Module

Enables designers to simulate and analyze light as it traverses the optical and mechanical components in a model. Includes state-of-the-art Monte Carlo ray tracing for accurate predictions of intensity, luminance, and illuminance throughout the model, as well as powerful illumination analysis capabilities.

Optimization Module

Automatically improves the performance of virtually any type of illumination system. Full integration with the LightTools 3D solid modeling environment ensures practical, realistic solutions in a fraction of the time it would take to accomplish manually.

Advanced Design Module

Provides a set of specialized tools to enable fast, robust modeling of reflective and refractive freeform optics in both single-surface and segmented configurations for a diverse set of illumination applications.

Advanced Physics Module

Extends optical modeling capabilities in LightTools for custom optical parts and advanced illumination subsystems. Includes modeling of phosphors, user-defined optical properties, and gradient index materials.

SOLIDWORKS Link Module

Dynamically links SOLIDWORKS mechanical models to LightTools, where you can assign optical properties, optimize, and directly update your SOLIDWORKS design.

Data Exchange Modules

Provide import and export capabilities for industry-standard CAD file formats, including IGES, STEP, SAT, CATIA V4 and V5, and Parasolid formats.

Imaging Path Module

Defines an imaging path based on sequential optical surfaces and perform lens analyses. The Imaging Path capability can be used directly in LightTools or in conjunction with CODE V.

To Learn More

For more information on LightTools and to request a demo, please contact the Synopsys Optical Solutions Group at (626) 795-9101 between 8:00 a.m.–5:00 p.m. PST, visit https://www.synopsys.com/optical-solutions.html or send an email to optics@synopsys.com/optical-solutions.html or optics@synopsys.com/optical-solutions.html or optics@synopsys.com/optical-solutions.html or optics@synopsys.com/optical-solutions.html or optics@sy

